

## FCSL308

Date:	Approved:
Туре:	
Fixture:	
Project:	

FCSL308 IP65 rated exterior stainless steel large step light with directional lens for masonry applications. Corrosion resistant, die-cast aluminum housing construction, this fixture provides illumination for dry, damp or wet locations.





ADA

## **SPECIFICATIONS**

PHYSICAL					
dimensions	19.8" W x 5.2" H x 3.3" D				
weight	3.5 lbs				
housing	Marine grade, corrosion resistant, heavy gauge aluminum housing				
lens	White Opal Glass Lens				
mounting	Concrete pour, masonry applications				
ingress protection	IP65 : dry, damp or wet locations				
faceplate finish	Marine grade 316 stainless steel faceplate				

PERFORMANCE							
color temperature	2700K	3500K	4000K				
lumen output	1600 lm						
lumen maintenance	L70 >70,000 hours	·					
color consistency	3 SDCM / 85 CRI						
operating temperature	-13°F to 104°F (-25°C to 40°C)						
warranty	5-Year limited warranty	5-Year limited warranty					

ELECTRICAL	
input voltage	Universal 120 - 277 VAC
power supply	Integral Class II, electronic high-power factor > 94% @ 120V
certifications	ETL / cETL Listed, ADA Compliant
standards	UL1598/CSA C22.2 No. 250.0; UL 8750/CSA C22.2 No. 250.13/IES LM-79/LM-80
power consumption	35W @ 120 - 277 VAC
dimming	0-10 V (10%)

Due to continuous development and improvements, specifications are subject to change without notice. Product use certifies agreement to FC terms and conditions.





# Ordering Information

ORDERING INFORMATION											
FCSL308	UNV				CRI85		16L		SS		
SERIES	VOLTAGE	CC	CT		CRI		LUMENS		FINISH		OPTIONS
FCSL308	UNV 120 - 277 VAC	<b>27K</b> 2	2700K	CRI85	85 CRI	16L	1600 lm (35W)	SS	Stainless Steel	LD	0-10V Dimming (Standard)
		<b>3K</b> 3	3000K							WPC	White Polycarbonate Lens
		<b>35K</b> 3	3500K							LBB	Less Back Box
		<b>4K</b> 4	4000K								(for shipment separate of Back Box)

#### **BACK BOX KITS**

99004-ETL

Back Box Kit - Complete Back Box shipped in advance of fixture without mounting kit.

#### REMOTE DRIVER & BATTERY BACKUP

FCSL308R	R UNV			CRI85		16L		SS				
SERIES	١	VOLTAGE		CCT		CRI		LUMENS		FINISH		OPTIONS
CSL308R†	UNV	120 - 277 VAC	27K	2700K	CRI85	85 CRI	16L	1600 lm (35W)	SS	Stainless Steel	LD	0-10V Dimming (Standard)
			3K	3000K							WPC	White Polycarbonate Lens
			35K	3500K							LBB	Less Back Box
			4K	4000K								(for shipment separate of Back Box)
											BBUR <sup>1</sup>	Battery Backup Remote (Indoor)
											BBUX <sup>2</sup>	Battery Backup Remote (Outdoor)
											N/A	Leave Blank for Remote Driver Only (without Battery Backup)

 $<sup>^{\</sup>dagger}$  LED DRIVER REMOTE (INDOOR) IP20, IK08, NEMA 1, -20°C to +50°C, 30' MAX Distance with 12AWG.

#### Consult Factory for other options and configurations.

To ensure you receive proper configurations for your lighting specifications, contact us directly about any unique application requirements. This may include but not be limited to lumen output, mounting needs, or electrical requirements.

Due to continuous development and improvements, specifications are subject to change without notice. Product use certifies agreement to FC terms and conditions.



**Specification Sheet** 

 $<sup>\</sup>ensuremath{^{\star}}\xspace \ensuremath{\text{Consult}}\xspace$  for outdoor remote driver only.

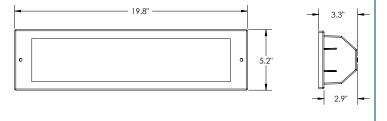
<sup>&</sup>lt;sup>1</sup> Battery Back-up & LED Driver Remote (INDOOR), IP20, IK08, NEMA 1, 0°C to +48°C, 30' MAX Distance with 12AWG (w/UNV Option Only)

<sup>&</sup>lt;sup>2</sup> Battery Back-up & LED Driver Remote (OUTDOOR), IP67, IK10, NEMA 4X, -20°C to +55°C, 30' MAX Distance with 12AWG (w/UNV Option Only)



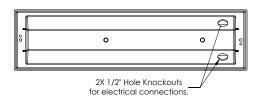
## Dimensions

# PRODUCT DIMENSIONS - STANDARD PRODUCT width 19.8" W height 5.2" H depth 3.3" D



MOUNTING - j-box sold by others						
back box width	19.4" W					
back box height	4.9" H					
back box depth	2.9" D					

Back box mounts inside brick masonry: faceplate flush to surface or in front of surface. See installation instructions for proper mounting directions.



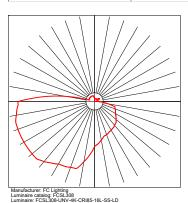
Due to continuous development and improvements, specifications are subject to change without notice. Product use certifies agreement to FC terms and conditions.



# Photometry

## OPTICAL DISTRIBUTION

lumen output	1600 lm @ 4000K				
power consumption	35W				



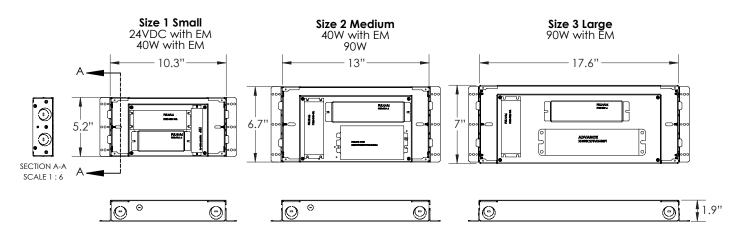
IES MULTIPLIER						
CCT (CRI85) Multiplier						
2700	0.89					
3000	0.96					
3500	0.97					
4000	1.00					

Due to continuous development and improvements, specifications are subject to change without notice. Product use certifies agreement to FC terms and conditions.

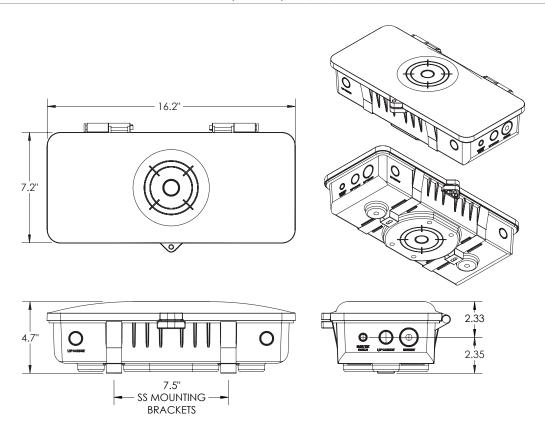


### **BATTERY BACK-UPS**

BBUR - BATTERY BACK-UP & LED DRIVER REMOTE (INDOOR), IP20, IK08, NEMA 1, 0°C to +48°C, 30' MAX Distance with 12AWG (w/UNV Option Only)



BBUX - BATTERY BACK-UP & LED DRIVER REMOTE (OUTDOOR), IP67, IK10, NEMA 4X, -20°C to +55°C, 30' MAX Distance with 12AWG (w/UNV Option Only)



Due to continuous development and improvements, specifications are subject to change without notice. Product use certifies agreement to FC terms and conditions.



**Specification Sheet**