

FCD24R

	9
•	

Date:	Approved:
Туре:	
Fixture:	
Project:	

FCD24R 2.5 inch round inground recessed fixture with stainless steel faceplate is IP67 rated for exterior use where inground applications are required.



SPECIFICATIONS

PHYSICAL				
beam spread	spot (10°) narrow flood (40°) flood (50°) wide flood (70°)			
dimensions	fixture: 2.5" Ø x 2.7" D housing: 1.8" Ø (bottom), 2.5" Ø (top) x 3.6" D			
weight	.5 lbs			
housing	marine grade, corrosion resistant, high pressure aluminum (includes mounting sleeve)			
lens	3/8" thick clear tempered glass			
mounting	concrete pour installation (mounting sleeve included) - jacketed cord, 5ft, 3-18 ^{GA} ; drainage required (Improperly installed fixtures will void warranty)			
ingress protection	IP67 : dry, damp or wet locations with extruded silicone to seal out contaminants			
finish	316 machined stainless steel faceplate			

PERFORMANCE					
color temperature	2700K	3000K	3500K	4000K	
lumen output	100 lm				
lifetime	> 70,000 hours / L70 or better				
color consistency	3 SDCM / CRI typical 85 optional: 90+ CRI				
temperature	operating: -13°F to 104°F (-25°C to 40°C)				
warranty	5 year limited warranty (refer to website for details)				

ELECTRICAL	
input voltage	120V AC
power supply	Integral Class II, electronic, high power factor > 94% @120V
certification	ETL/cETL Listed
standards	UL1598/CSA C22.2 No. 250.0; UI 8750/CSA C22.2 No. 250.13/IES LM-79/LM-80
power consumption	4W @ 120V only

Due to continuous development and improvements, specifications are subject to change without notice. FC Lighting reserves the right to change lab test details or specifications without notice. Product use certifies agreement to FC Lighting terms and conditions. FCC Series Cylinder Lights are engineered and produced in our Illinois manufacturing facility.



FCD24R



Ordering Information

ORDERING INFORMATION

FCD24R	120V		1L			SS		
SERIES	VOLTAGE	CCT	LUMENS	CRI		FINISH		LED OPTICS
FCD24R	120V 120 Volt AC	27K 2700K	1L 100 lm (4W)	CRI85 85 CRI (standard)	SS	Stainless Steel	SP	Spot (10°)
		3K 3000K		CRI90 90 CRI			NFL	Narrow Flood (40°)
		35K 3500K					FL	Flood (50°)
		4K 4000K					WFL	Wide Flood (70°)

Due to continuous development and improvements, specifications are subject to change without notice. FC Lighting reserves the right to change lab test details or specifications without notice. Product use certifies agreement to FC Lighting terms and conditions. FCC Series Cylinder Lights are engineered and produced in our Illinois manufacturing facility.



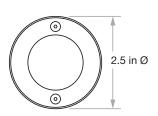


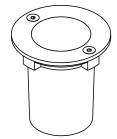
Physical

PRODUCT DIMENSIONS - STANDARD PRODUCT

width outside diameter 2.5" Ø
depth 2.7" D

marine grade aluminum housing with 316 stainless steel faceplate





MOUNTING - mounting sleeve included, one per fixture

PVC housing 2.5" ∅
well housing depth 3.6" D

french drain required for proper installation, see installation instructions

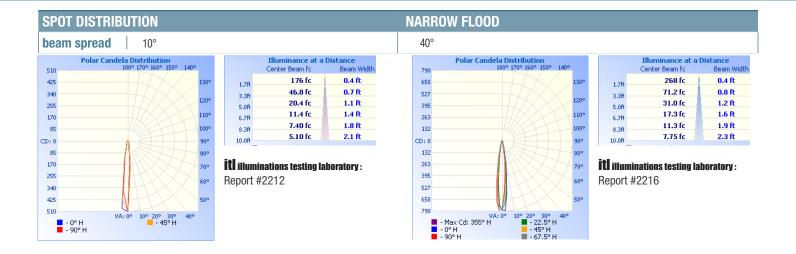
3.6 in

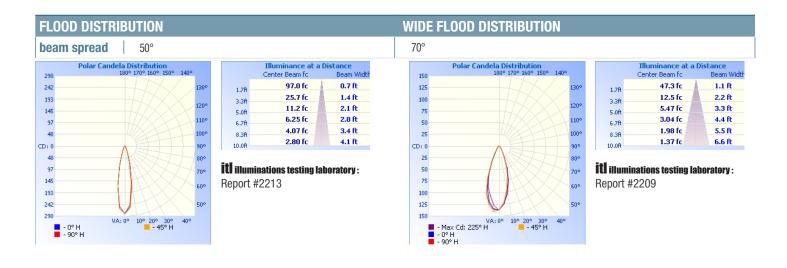


Due to continuous development and improvements, specifications are subject to change without notice. FC Lighting reserves the right to change lab test details or specifications without notice. Product use certifies agreement to FC Lighting terms and conditions. FCC Series Cylinder Lights are engineered and produced in our Illinois manufacturing facility.



Photometry





Due to continuous development and improvements, specifications are subject to change without notice. FC Lighting reserves the right to change lab test details or specifications without notice. Product use certifies agreement to FC Lighting terms and conditions. FCC Series Cylinder Lights are engineered and produced in our Illinois manufacturing facility.



Specification Sheet